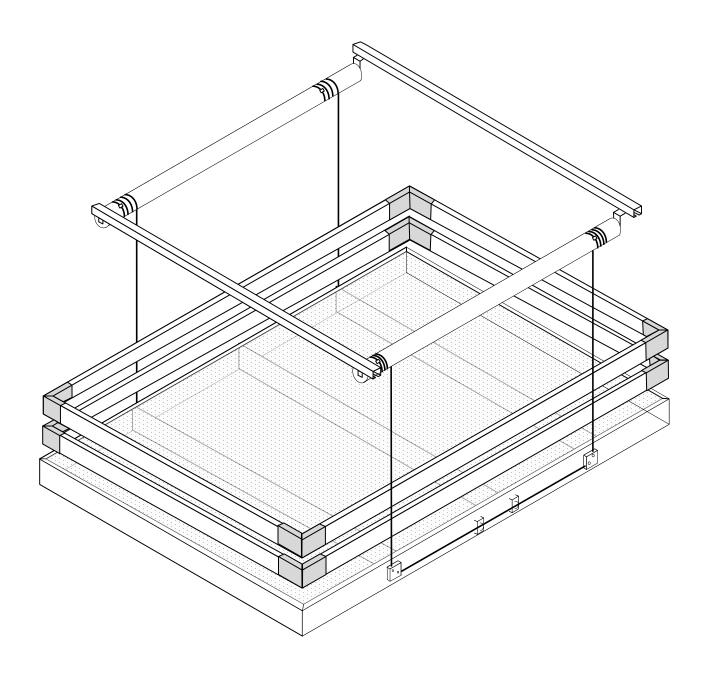
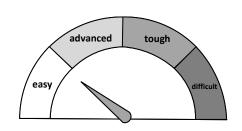
# **AUXXGuard**





## **Before YOU start**

- 1. Have you read through the instructions?
- 2. Do you have all the recommended tools?
- 3. Do you have somebody assisting you?
- 4. Have you allocated enough time?



For a professional it takes about 3 hours to install.

#### What is most important is to follow the instructions

and read everything carefully before you start.

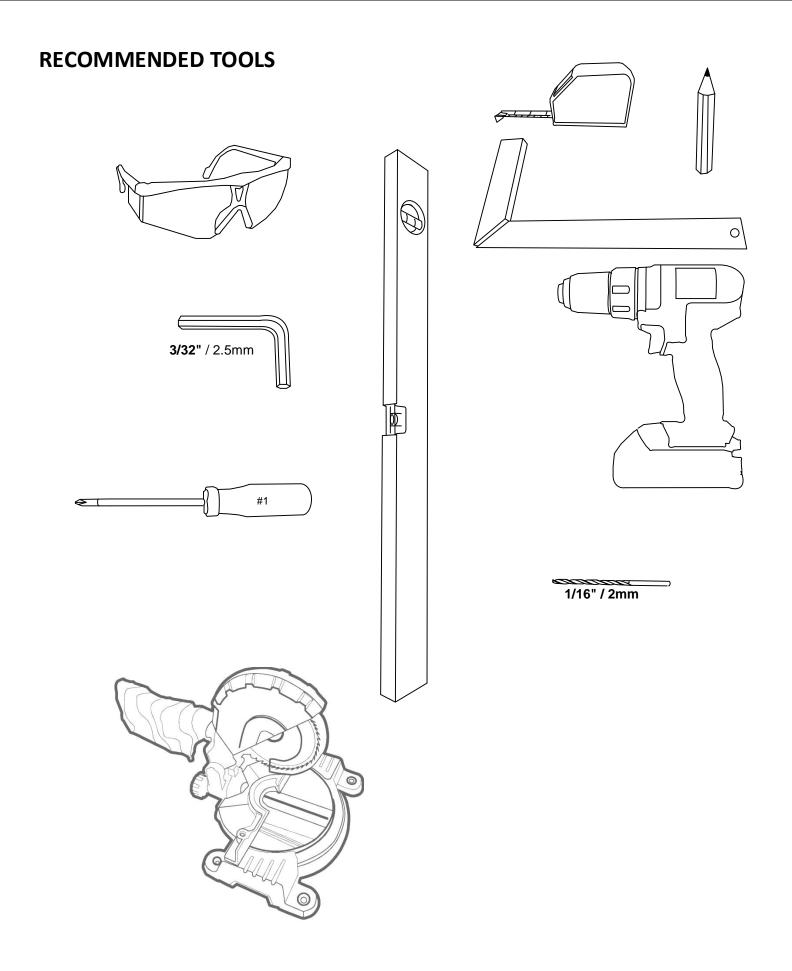
- 5. Don't use an impact driver.
- 6. Clean the area before you start.
- 7. Wear safety glasses!
- 8. Keep work area clear!

Check measurements during construction.

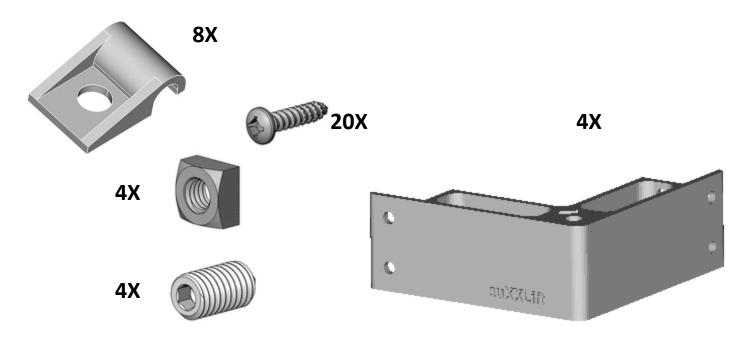
If you have any problems understanding the instructions or you feel uncomfortable handling the installation, please ask a handyman or work with a contractor. Call/write us if you need help or have concerns or questions.

www.auxx-lift.com

Help phone: PST 10 am -3 pm 1 805 862 8271



### **LIST OF PARTS**



Material for One platform level

## Additional Material for the second level

